

November 12, 2024

To, To

BSE Limited ("BSE") National Stock Exchange of India Limited ("NSE")

Phiroze Jeejeebhoy Towers The Listing Department,

Dalal Street, Exchange Plaza, Bandra-Kurla Complex,

Mumbai 400 001 Bandra (East), Mumbai – 400051

BSE Script Code: 543712 NSE Symbol: AHL

Dear Sir/Madam,

<u>Subject: Investor/Analyst Presentation -Compliance under Regulation 30 of the SEBI (Listing Obligations and Disclosure Requirements) Regulations, 2015.</u>

In continuation of our intimation dated November 07, 2024 and pursuant to Regulation 30 of the SEBI (Listing Obligations and Disclosure Requirements) Regulations, 2015, we enclose herewith a copy of the investor presentation to Investors for its Un-audited Standalone and Consolidated Financial Results for the quarter and half year ended on September 30, 2024.

The presentation may also be accessed on the website of the Company: https://abansholdings.com/regulation-30

This is for your information, and you are requested to bring this to the notice of your constituents and take the above information on your record.

For Abans Holdings Limited

Sheela Gupta Company Secretary & Compliance Officer Membership No: A47119 Mumbai



Snapshot





Headquartered in Mumbai



Presence in 5 countries



Global Institutional Broker with 750k License in UK



Employees 200+



Borrowings – INR 818 Crs.



Total AUM INR 2,948 Crs



NBFC NPA -0 %



QFII for Chinese markets



Ratings: Short Term- A2 Long Term- BBB+ (STABLE)



Consolidated
Net worth INR 1,088 Crs



Y-o-Y Revenue Growth 50.9 %



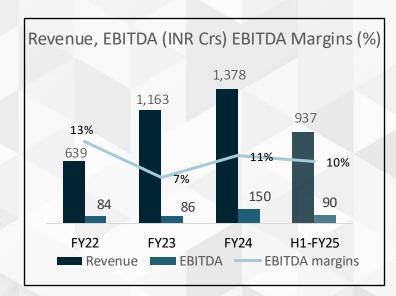
Y-o-Y PAT Growth 18.2 %

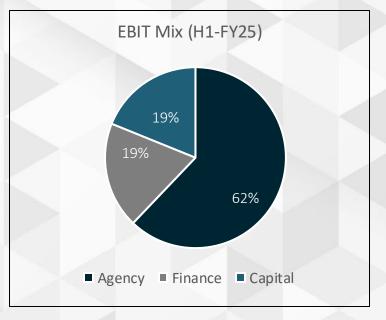
- Numbers as of H1-FY25
- Ratings of group companies

Company Overview



- Abans Holdings Ltd. (AHL) is the diversified financial services company that caters to whole gamut of financial businesses such as Institutional Broking, Asset Management, Financial Lending, Treasury operations and Remittance Services.
- The company was founded by the young and dynamic Mr. Abhishek Bansal, whose visionary thought process has helped in creating one of the fastest growing Financial Services companies in India over a very short period of time. AHL was incorporated in the year 2009 and got listed on BSE and NSE in the year 2022.
- The company has a strong leadership team comprising of experienced professionals and domain experts. AHL also has a distinguished board comprising of Ex SEBI professionals and other celebrated names.
- Today, AHL has global presence with established operations in countries including India, United Kingdom, Dubai, Shanghai, Hongkong and Mauritius.
- AHL has grown from being a commodities trading company into a diversified multi-asset and multi-national financial services company having varied financial services businesses, which are mainly segmented under Agency Business, Finance Business, and Capital Business.
- Under the Agency Business vertical, Abans International Limited (AIL), a fund under the Abans Holdings Limited umbrella has an AUM of INR 909 Crs as on 30th September 2024. Our flagship fund, i.e. The Global Arbitrage Fund which is a part of AIL has delivered a consistent & average 8%+ USD return in the last 5 years.
- Through its Agency business, AHL also offers opportunities in multi-asset global institutional trading in equities, commodities and currency. Besides, it also offer private client broking, asset management and investment advisory services, wealth management services to corporate, institutions and high net worth individuals.
- AHL through its subsidiaries is a SEBI registered Stock and Commodity Exchange Brokers with memberships across all the major stock exchanges in India, including BSE, NSE, MSEI, MCX, NCDEX, ICEX and IIEL. It is also a SEBI Registered Portfolio Management company, SEBI Registered Category-I FPI and holds a Category-II & Category-III AIF license.
- AHL through its subsidiary Abans Global Limited (AGL) is a Broker Member on the Dubai Gold and Commodities Exchange (DGCX), an Associate Trade Member on the London Metal Exchange (LME), Trader Member on Dalian Commodity Exchange (DCE), International Energy Exchange (INE-Shanghai), Singapore Exchange (SGX), Shanghai International Gold Exchange (SGEI). AGL is also the only registered Qualified Foreign Institutional Investor (QFII) for Chinese Markets.
- AHL operates a finance business through which it offers lending services primarily focused on providing secured and unsecured term financing to individuals and small and medium enterprise (SME) across India.
- Capital business vertical comprises mainly of internal treasury operations including physical commodities trading combined with exchange-based trading in foreign exchange, equities and commodities along with its investments and dividend incomes.

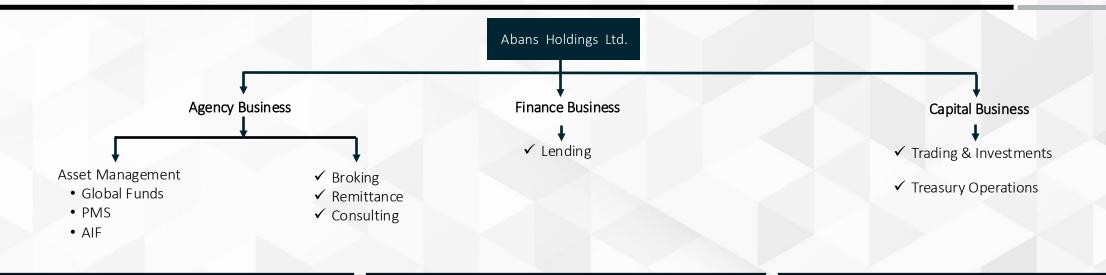


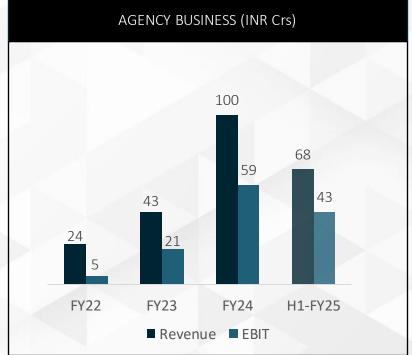


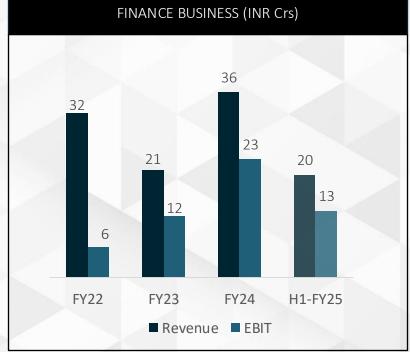
Farnings Presentation IABANS HOLDINGS LTD.

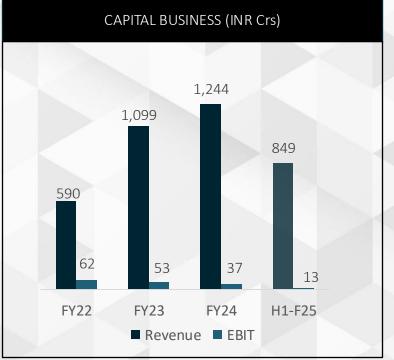
Business Segments









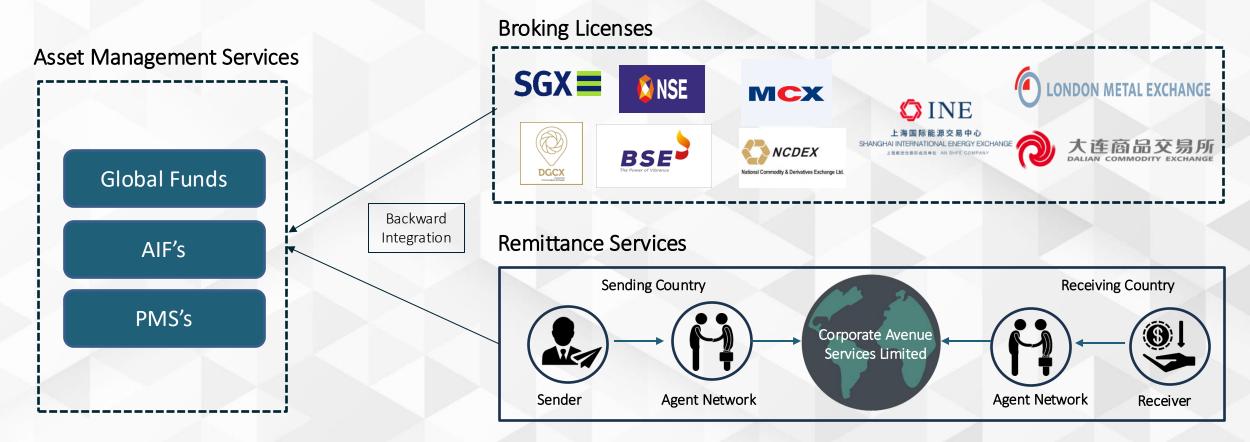


4

An Emerging Global Asset Manager with strong backward integration



- AHL aspires to emerge and become a dominant player in global asset management space. With this view they have established operations in all the key financial markets around the world for customer acquisition and growth.
- The company offers global market access on a single platform through its membership and licenses across all the leading exchanges of the world. It is one of the few Indian players to have an IFPRU 750k license in UK as well as the only Indian players who has a QFII license for Chinese Markets.
- AHL also caters to an important need of its global customer, which is fund mobilization across the markets through its remittance services. Under the remittance business services, the company receives funds from its clients to execute foreign exchange transactions and make payments to trading partners on behalf of its client.
- The company also provides high net-worth individuals with financial planning and asset management services across asset classes through instruments (both proprietary and third party) like Mutual Funds, PMS, Debt, Equities, Structured Products and Commodities. AHL acquired the portfolio management services (PMS) business of SATCO Capital Markets Ltd which has an AUM of INR 148 crores as on September 30,2024. This acquisition further consolidates the offerings basket of AHL



Farnings Presentation | ABANS HOLDINGS LTD.

Asset Management - Global Arbitrage Opportunities Fund



- Global Arbitrage Opportunities Fund is the flagship fund under the Asset Management business of Abans Holdings.
- It's an open ended arbitrage fund with an AUM of INR 681 Crs as on 30th September, 2024 compared to INR 615 Crs as on 30th June, 2024.
- The fund explores arbitrage transactions across commodities and currencies derivatives trades on global market places. The open ended fund's objective is to offer stable returns in \$ currency with monthly liquidity.
- The fund has a strong track record of delivering strong returns since inception.

2016 Returns 1.82%	1 st September	USD/ INR	
	13c September	66.9539	
2016 1.82%	30 th December	67.9547	
2017 5.80%	2 nd January	68.0225	
2017	29 th December	63.9273	
2018 8.68%	1 st January	63.6697	
2018 8.68 %	31st December	69.7923	
2010	1 st January	69.7131	
2019 8.94%	31 st December	71.274	
2020 9.46%	1 st January	71.3717	
2020 9.46%	31st December	73.0536	
2021 8.24%	1 st January	73.0328	
8.24%	31 st December	74.3025	
2022 7.85%	3 rd January	74.3115	
7.85%	31 st December	82.7862	
2023 8.49%	2 nd January	82.6287	
	29 th December	83.1164	
CAGR Since Inception - 8.20% (\$ terms)			

Year 2016 returns for 4 months (September - December,

Earnings Presentation | ABANS HOLDINGS LTD.

Remittance Services



- To complement AHL's global operations, the company has developed a treasury payment service for institutional clients by providing a range of services including the basic money transfer across exchange rates to enabling global trade counter-party payments.
- Under the remittance business services, the company receives funds from its clients to execute foreign exchange transactions and make payments to trading partners on behalf of its client.
- The remittance mechanism is an account transfer between the parties and does not include issuing any credit card/ debit cards or any online platform to clients for sending and receiving funds.
- This business is carried through a Financial Conduct Authority (UK) regulated entity in London called Corporate Avenue Services Limited (CASL)
- Abans Finance Pvt. Ltd. (a Subsidiary of AHL) acquired 100% of CASL to promote efficient use and fungibility for its customers and facilitate payment and remittance services. This acquisition was made with a strategy to expand its global footprint and transaction in financial products in international market.
- This business also assists companies in reducing the time period to complete the transaction undertaken by its clients and maximizing client trust.
- This acquisition has helped diversification of revenue stream, Increased Customer Base, Cross-border payments, High transaction volumes and Customer loyalty.



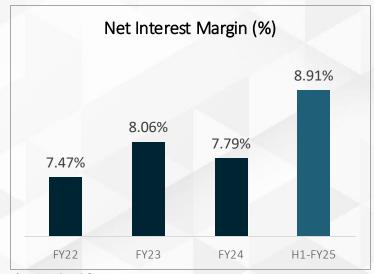
Source: https://www.livemint.com/economy/remittances-to-india-fall-in-2023-on-us-tech-layoffs-11686937043396.html; https://www.ifad.org/en/web/latest/-/13-reasons-why-remittances-are important#:~text=About%2075%20per%20cent%20of.crop%20losses%20or%20family%20emergencies

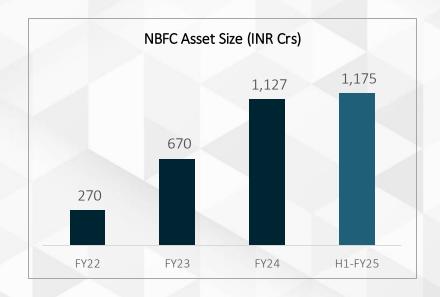
arnings Presentation I ABANS HOLDINGS LTD.

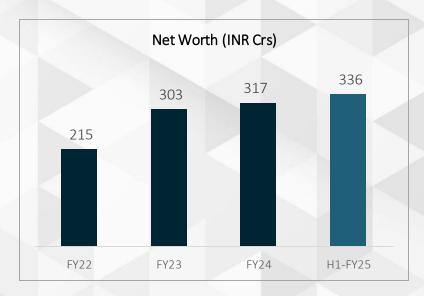
Finance Business



- Abans Finance Pvt. Ltd. (AFPL), the lending arm of Abans Holdings Limited is a RBI registered, non deposit taking NBFC since 2013.
- The NBFC business is primarily focused on providing secured and unsecured term financing to individuals and small and medium enterprise (SME) across India.
- The company has a strong track record of lending towards high asset quality with negligible delinquency.
- NBFC business enjoys an average net interest margins of ~8.91% and has a CRAR of 29.31% (As on 30th September, 24).
- As on 30th September 2024 the Net worth of the NBFC stands at INR 336 Crs
- The lending book has a portfolio mix at Agri Commodity (61%), Financial services (10%) and Other industries (29%).
- AFPL was awarded with "Outstanding Achievement in Business & Social Service" by Indian Achievers Forum in 2018.



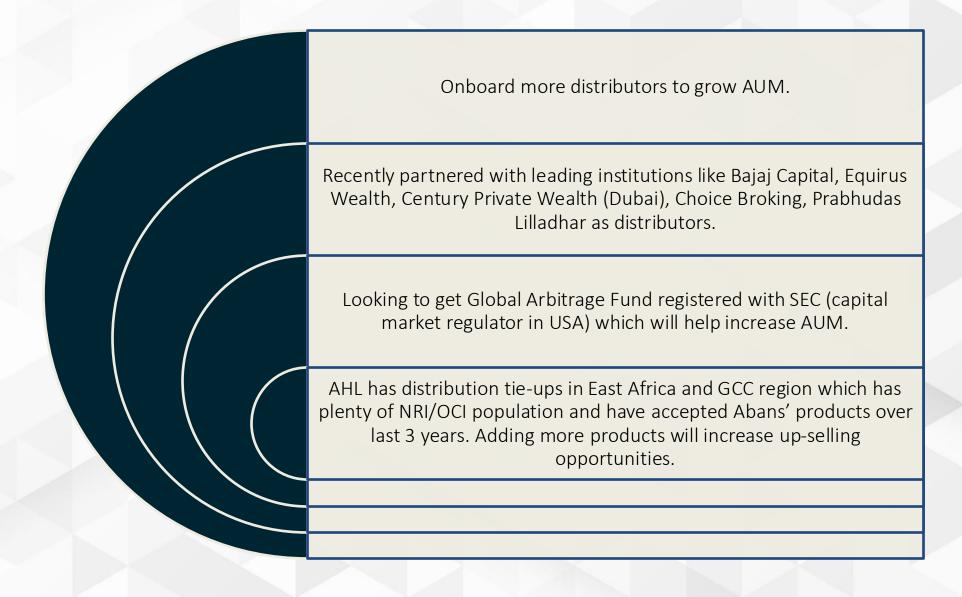




arnings Presentation LABANS HOLDINGS LTD.

^{*} Annualized for H1-FY25





Q2/H1-FY25 Financial Overview



Q2-FY25 Consolidated Financial Performance

INR 641 Crs	INR 46 Crs	7.18%	INR 937 (
Revenue from Operations	EBITDA	EBITDA Margin	Revenue fro Operation
INR 27 Crs	4.21%	INR 5.40/share	INR 52 (
Net Profit	PAT Margin	Diluted EPS	Net Prof

H1-FY25 Consolidated Financial Performance

INR 937 Crs	INR 90 Crs	9.61%	
Revenue from Operations	EBITDA	EBITDA Margin	
INR 52 Crs	5.55%	INR 10.17/share	
Net Profit	PAT Margin	Diluted EPS	

arnings Presentation I ABANS HOLDINGS LTD.

Operational Highlights



- Due to better optimization of resources, the revenue in H1-FY25 is up by 51% compared to H1-FY24, with almost the same finance cost, showing that there is place for growth without incurring significant cost.
- AUM growth of 17% since March 30, 2024 due to the strong and consistent returns generated by the company, which has enhanced investor confidence and increased the visibility and strength of the brand.
- Correspondingly, agency revenue has increased by 55% compared to the same period last year, further reinforcing investor trust and brand reputation.
- The Management has prioritized expanding the lending business in response to favourable market prospects, by actively exploring into new loan segments and testing these opportunities on a pilot basis to assess their visibility and potential. This strategic expansion led to an increase in the customer base within the new loan segment, resulting in an Rs. 83 crore growth in the loan book compared to H1-FY24. Consequently, the operational profit from the lending business has increased by 24% over the same period last year, reflecting the positive impact of this targeted approach.
- Our Capital Business, including internal treasury operations that manage excess capital funds, has performed exceptionally
 well despite a volatile market environment, which included factors such as the Indian elections and Finance Budget. This
 strong performance has led to a notable increase in profits in H1-FY25 compared to the same period last year. The
 company's resilience and ability to capitalize on such market dynamics underscore its adaptability and strength in
 navigating complex financial landscapes.

Quarterly Consolidated Income Statement



Particulars (INR Crs)	Q2-FY25	Q2-FY24	Y-o-Y	Q1-FY25	Q-o-Q
Revenue from Operations	641	365	75.6%	296	NA
Total Expenses	595	326	82.5%	252	NA
EBITDA	46	39	17.9%	44	4.5%
EBITDA Margins (%)	7.18%	10.68%	(350) Bps	14.86%	(768) Bps
Other Income	1		NA		NA
Depreciation	-		NA		NA
Interest	12	14	(14.3)%	15	(20.0)%
Profit before exceptional items	35	25	40.0%	29	20.7%
Exceptional Items	-		NA	-	NA
PBT	35	25	40.0%	29	20.7%
Tax	8	2	NA	5	60.0%
PAT	27	23	17.4%	24	12.5%
PAT Margins (%)	4.21%	6.30%	(209) Bps	8.11%	(390) Bps
Other comprehensive income	3	6	(50.0)%	1	NA
Total comprehensive income	30	29	3.4%	25	20.0%
Diluted EPS	5.40	4.65	16.1%	4.78	13.0%

Farnings Presentation LABANS HOLDINGS LTD.

Half Yearly Consolidated Income Statement



Particulars (INR Crs)	H1-FY25	H1-FY24	Y-o-Y
Revenue from Operations	937	621	50.9%
Total Expenses	847	545	55.4%
EBITDA	90	76	18.4%
EBITDA Margins (%)	9.61%	12.24%	(263) Bps
Other Income	1		NA
Depreciation	1	-	NA
Interest	26	27	(3.7)%
Profit before exceptional items	64	49	30.6%
Exceptional Items			NA
PBT	64	49	30.6%
Tax	12	5	NA
PAT	52	44	18.2%
PAT Margins (%)	5.55%	7.09%	(154) Bps
Other comprehensive income	3	5	(40.0)%
Total comprehensive income	55	49	12.2%
Diluted EPS	10.17	8.57	18.7%

Historical Financial
Overview

Historical Consolidated Income Statement



Particulars (INR Crs)	FY22	FY23	FY24	H1-FY25
Revenue from Operations	639	1,163	1,378	937
Total Expenses	555	1,077	1,228	847
EBITDA	84	86	150	90
EBITDA Margins (%)	13.15%	7.39%	10.89%	9.61%
Other Income	7	1	2	1
Depreciation	1	1	1	1
Interest	26	10	51	26
РВТ	66	76	100	64
Tax	4	6	11	12
PAT	62	70	89	52
PAT Margins (%)	9.70%	6.02%	6.46%	5.55%
Other comprehensive income	16	34	7	3
Total comprehensive income	78	104	96	55
Diluted EPS	13.44	14.84	17.74	10.17

Earnings Presentation | ABANS HOLDINGS LTD.

Historical Consolidated Balance Sheet



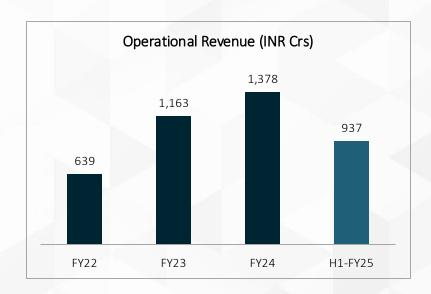
Particulars (INR Crs)	FY23	FY24	H1-FY25	Particulars (INR Crs)	
Assets				Equity and Liabilities	
Non-Current Assets	209	212	246	Share Capital	
Property, plant & equipment	13	13	15	Other Equity	
Other intangible asset	0	1	1	Non-controlling interest	
Goodwill on consolidation	6	6	6	Total Equity	
Financial Assets				Non-Current Liabilities	
Investments	185	186	214	Loans & Borrowings	
• Other financial assets	4	5	10	Provisions	
Other non-current assets	1	1	-	Deferred tax liabilities (Net)	
Current Assets	1,654	2,685	3,018	Total Non-Current liabilities	
Inventories	61	56	13	Current Liabilities	
Financial Assets				• Borrowings	
• Trade receivables	249	221	198	Trade Payables	
• Cash and cash equivalents & Bank	351	288	398	Other financial liabilities	
• Derivative & Investments	430	821	1,290	Provisions	
• Short Terms Loans & Advances	168	347	384	Other Current Liabilities	
Other financial assets	390	943	721	Current Tax Liabilities (net)	
Current Tax Assets (net)	1	3	1	Total Current liabilities	
Other current assets	4	6	13		
TOTAL ASSETS	1,863	2,897	3,264	TOTAL EQUITY AND LIABILITIES	

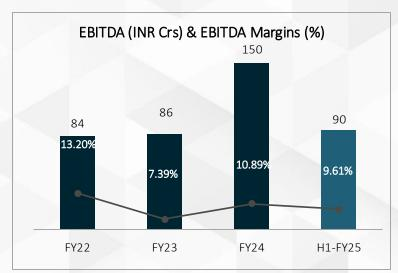
Particulars (INR Crs)	FY23	FY24	H1-FY25
Equity and Liabilities			
Share Capital	10	10	10
Other Equity	817	921	991
Non-controlling interest	77	82	87
Total Equity	904	1,013	1,088
Non-Current Liabilities			
Loans & Borrowings	106	203	253
Provisions	1	3	3
Deferred tax liabilities (Net)	3	1	3
Total Non-Current liabilities	110	207	259
Current Liabilities			
• Borrowings	335	726	771
Trade Payables	80	145	256
Other financial liabilities	421	796	866
Provisions	1	1	3
Other Current Liabilities	9	2	6
Current Tax Liabilities (net)	2	7	15
Total Current liabilities	848	1,677	1,917
TOTAL EQUITY AND LIABILITIES	1,862	2,897	3,264

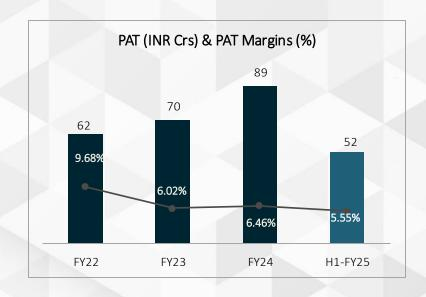
Farnings Presentation LABANS HOLDINGS LTD.

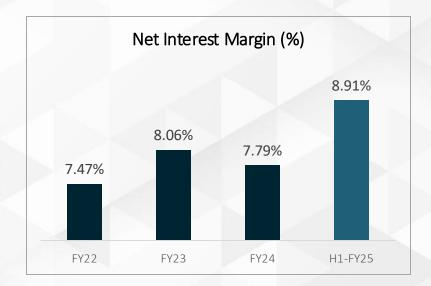
Key Consolidated Financial Highlights

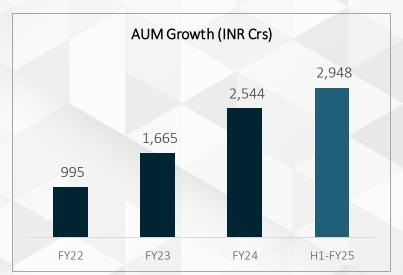


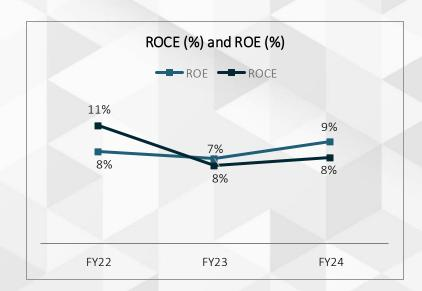












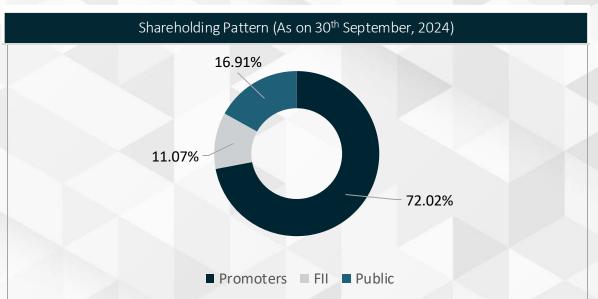
Farnings Presentation IABANS HOLDINGS LTD.

Capital Market Information






Market Data (INR) (As on 30 th September, 2024)		
Face Value	2.0	
CMP	383.7	
52 Week H/L	625.0/265.0	
Market Cap (INR Crs)	1,926.0	
Shares O/S (Crs)	5.0	
Avg. Vol. ('000)	301.6	



Earnings Presentation IABANS HOLDINGS LTD.





Abans Holdings Ltd.

No representation or warranty, express or implied, is made as to, and no reliance should be placed on, the fairness, accuracy, completeness or correctness of the information or opinions contained in this presentation. Such information and opinions are in all events not current after the date of this presentation. Certain statements made in this presentation may not be based on historical information or facts and may be "forward looking statements" based on the currently held beliefs and assumptions of the management of Abans Holdings Ltd. (hereinafter referred to as "Company" or "Abans"), which are expressed in good faith and in their opinion reasonable, including those relating to the Company's general business plans and strategy, its future financial condition and growth prospects and future developments in its industry and its competitive and regulatory environment.

Forward-looking statements involve known and unknown risks, uncertainties and other factors, which may cause the actual results, financial condition, performance or achievements of the Company or industry results to differ materially from the results, financial condition, performance or achievements expressed or implied by such forward-looking statements, including future changes or developments in the Company's business, its competitive environment and political, economic, legal and social conditions. Further, past performance is not necessarily indicative of future results. Given these risks, uncertainties and other factors, viewers of this presentation are cautioned not to place undue reliance on these forward-looking statements. The Company disclaims any obligation to update these forward-looking statements or developments.

This presentation is for general information purposes only, without regard to any specific objectives, financial situations or informational needs of any particular person. This presentation does not constitute an offer or invitation to purchase or subscribe for any securities in any jurisdiction, including the United States. No part of it should form the basis of or be relied upon in connection with any investment decision or any contract or commitment to purchase or subscribe for any securities. None of our securities may be offered or sold in the United States, without registration under the U.S. Securities Act of 1933, as amended, or pursuant to an exemption from registration there from.

This presentation is confidential and may not be copied or disseminated, in whole or in part, and in any manner.

Valorem Advisors Disclaimer:

Valorem Advisors is an Independent Investor Relations Management Service company. This Presentation has been prepared by Valorem Advisors based on information and data which the Company considers reliable, but Valorem Advisors and the Company makes no representation or warranty, express or implied, whatsoever, and no reliance shall be placed on, the truth, accuracy, completeness, fairness and reasonableness of the contents of this Presentation. This Presentation may not be all inclusive and may not contain all of the information that you may consider material. Any liability in respect of the contents of, or any omission from, this Presentation is expressly excluded.

Valorem Advisors also hereby certifies that the directors or employees of Valorem Advisors do not own any stock in personal or company capacity of the Company under review.



Mr. Anuj Sonpal Valorem Advisors

Tel: +91-22-4903 9500

Email: abans@valoremadvisors.com

Investor Kit-link: www.valoremadvisors.com/abans

arnings Presentation IABANS HOLDINGS LTD.